Random number generators and application

Marcin Chrząszcz mchrzasz@cern.ch



Experimental Methods in Particle Physics, 25 November, 2015

Random and pseudorandom numbers


John von Neumann:

"Any one who considers arithmetical methods of producing random digits is, of course, in a state of sin. For, as has been pointed out several times, there is no such thing as a random number — there are only methods to produce random numbers, and a strict arithmetic procedure of course is not such a method."

- ⇒ Random number: a given value that is taken by a random variable
- \twoheadrightarrow by definition cannot be predicted.
- ⇒ Sources of truly random numbers:
- Mechanical
- Physical
- ⇒ Disadvantages of physical generators:
- To slow for typical applications, especially the mechanical ones!
- Not stable; small changes in boundary conditions might lead to completely different results!

Random numbers - history remark

⇒ In the past there were books with random numbers:



- ⇒ It's obvious that they didn't become very popular ;)
- ⇒ This methods are comming back!
- -- Storage device are getting more cheap and bigger (CD, DVD).
- \rightarrow 1995: G. Marsaglia, 650MB of random numbers, "White and Black Noise".

Pseudorandom numbers

- \Rightarrow Pseudorandom numbers are numbers that are generated accordingly to strict mathematical formula.
- \hookrightarrow Strictly speaking they are non random numbers, how ever they have all the statistical properties of random numbers.
- \rightarrow Discussing those properties is a wide topic so let's just say that without knowing the formula they are generated by one cannot say if those numbers are random or not.
- ⇒ Mathematical methods of producing pseudorandom numbers:
- Good statistical properties of generated numbers.
- Easy to use and fast!
- Reproducible!
- \Rightarrow Since mathematical pseudorandom genrators are dominantly: pseudorandom \rightarrowtail random.

Middle square generator; von Neumann

⇒ The first mathematical generator (middle square) was proposed by von Neumann (1964).

$$\hookrightarrow$$
 Formula: $X_n = \lfloor X_{n-1}^2 \cdot 10^{-m} \rfloor - \lfloor X_{n-1}^2 \cdot 10^{-3m} \rfloor \cdot 10^{2m}$

 \hookrightarrow where X_0 is a constant (seed), $\lfloor \cdot \rfloor$ is the cut-off of a number to integer.

 \Rightarrow Example:

 \hookrightarrow Simple generator but unfortunately quite bad generator. Firstly the sequences are very short and strongly dependent on the X_0 number.

Linear generators Lecture2/Linear_gen1

- \Rightarrow This was a first generator written and it's a good example how to not write generators.
- ⇒ It's highly non stable!

```
mchrzasz-ThinkPad-W530% python gen.py 14714 4
21650.0
46872.0
219698.0
4826721.0
2329723538.0
5.42761170924e+14
2.94589685716e+25
8.67830820626e+46
7.53130325698e+89
Traceback (most recent call last):
  File "gen.py", line 29, in <module>
    sys.exit(main())
  File "gen.py", line 22, in main
    tmp=X0**2
OverflowError: (34, 'Numerical result out of range')
```

Linear generators

⇒ General equation:

$$X_n = (a_1 X_{n-1} + a_2 X_{n-2} + \ldots + a_k X_{n-k} + c) \bmod m,$$

- \hookrightarrow where a_i, c, m are parameters of a generator(integer numbers).
- \hookrightarrow Generator initialization \rightleftarrows setting those parameters.
- \Rightarrow Very old generators. (often used in Pascal, or first C versions):

$$k = 1$$
: $X_n = (aX_{n-1} + c) \mod m$,
 $c = \begin{cases} = 0, \text{multiplicative geneator} \\ \neq 0, \text{mix geneator} \end{cases}$

⇒ The period can be achieved by tuning the seed parameters:

$$P_{\text{max}} = \begin{cases} 2^{L-2}; & \text{for } m = 2^L \\ m-1; & \text{for } m = \text{prime number} \end{cases}$$

Shift register generator

⇒ General equation:

$$b_n = (a_1 X_{n-1} + a_2 X_{n-2} + \ldots + a_k X_{n-k} + c) \bmod 2,$$

where $a_i \subset (\{0,1\})$

 \Rrightarrow Super fast and easy to implement due to: $(a+b) \bmod 2 = a \ \mathrm{xor} \ b$

-			
	а	Ь	a xor b
Ī	0	0	0
	1	0	1
	0	1	1
	1	1	0

- \Rightarrow Maximal period is $2^k 1$.
- ⇒ Example (Tausworths generator):

$$a_p=a_q=1$$
, other $a_i=0$ and $p>q$. Then: $b_n=b_{n-p}$ $\operatorname{xor}\, b_{n-q}$

⇒ How to get numbers from bits (for example):

$$U_i = \sum_{j=1}^{L} 2^{-j} b_{is+j}, \ s < L.$$

Fibonacci generator

⇒ In 1202 Fibonacci with Leonardo in Piza:

$$f_n = f_{n-2} + f_{n-1}, \ n \geqslant 2$$

⇒ Based on this first generator was created (Taussky and Todd, 1956):

$$X_n = (X_{n-2} + X_{n-1}) \mod m, \ n \geqslant 2$$

This generator isn't so good in terms of statistics tests.

⇒ Generalization:

$$X_n = (X_{n-r} \odot X_{n-s}) \mod m, \ n \geqslant r, \ s \geqslant 1$$

0	P_{max}	Stat. properties
+,-	$(2^r-1)2^{L-1}$	good
x	$(2^r-1)2^{L-13}$	very good
xor	$(2^r - 1)$	poor

Multiply with carry, generator

⇒ We start from:

$$b_n = (a_1 X_{n-1} + a_2 X_{n-2} + \ldots + a_k X_{n-k} + c) \bmod m,$$

where $a_1,..,a_k \in \mathbb{N}$ are constant parameters.

 \Rightarrow The c parameters is calculated foe each step:

$$c = \lfloor (a_1 X_{n-1} + a_2 X_{n-2} + \dots + a_k X_{n-k} + c)/m \rfloor,$$

- \Rightarrow Initialization: $a_1,..,a_k,c$.
- ⇒ Advantages:
- Fast and easy to implement.
- Large period.
- Good statistical properties.
- First proposed by Marsaglia.

Subtract with borrow, generator

⇒ Created again by Marsaglia (1991):

$$X_n = (X_{n-r} \ominus X_{n-s}) \mod m, \ r, s \in \mathbb{N},$$

where:

$$x \ominus y = \begin{cases} x - y - c + m, \ c = 1, \text{ when } x - y - c < 0 \\ x - y - c, \ c = 0, \text{ when } x - y - c \geqslant 0 \end{cases}$$

- \Rightarrow Initialization: $X_1,...,X_{n-r}$ and c=0.
- ⇒ Fast and easy :)
- \Rightarrow Fails some of the basic statistics tests.

Non linear generators

- \Rightarrow The natural solutions to problems of linear generators are the non-linear generators (second part of 1980s).
- ⇒ Eichenauera i Lehna (1986):

$$X_n = (aX_{n1}^{-1} + b) \bmod m,$$

⇒ Eichenauera-Hermanna (1993)

$$X_n = [a(n+n_0) + b]^{-1} \mod m,$$

⇒ L. Blum, M. Blum, Shub (1986):

$$X_n = X_{n-1}^2 \bmod m,$$

- > Very popular in cryptography.
- ⇒ Pros and cons:
- They all pass all statistical tests.
- Much slower then linear generators.

RANLUX generator

- ⇒ All described generators are based on some mathematical algorithms and recursion. The typical scheme is of constructing a MC generator:
- Think of a formula that takes some initial values.
- Generate large number of random numbers and put them through statistical tests.
- If the test are positive we accept the the generator.
- \Rightarrow Now let's think: why the hell numbers obtained that way are showing some random number properties?

RANLUX generator

- ⇒ All described generators are based on some mathematical algorithms and recursion. The typical scheme is of constructing a MC generator:
- Think of a formula that takes some initial values.
- Generate large number of random numbers and put them through statistical tests.
- If the test are positive we accept the the generator.
- ⇒ Now let's think: why the hell numbers obtained that way are showing some random number properties? There is no science behind it, it's pure luck!
- ⇒ M.Luscher (1993) hep-lat/9309020
- ⇒ Generator RANLUX based on Kolomogorow entropy and Lyapunov exponent. Effectively we are building inside the generator the chaos theory.
- ⇒ RANLUX and Mersenne Twister (TRandom1, TRandom3) are the 2 most powerful generators in the world that passed every known statistical test.

Chaos theory in a nut shell

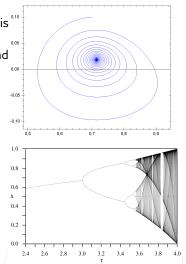
⇒ We know that the solution of classical systems is described by trajectory in phase spaces. Now the problem with this picture starts to be when arround one point in this phase space we are getting more and more trajectories that are drifting a part later on.

⇒ The Lyapunov exponent tells us how a two solutions drift apart with time:

$$|\delta X(t)| \approx e^{\lambda t} |\delta X_0|$$

⇒ Kolomogorow entropy:

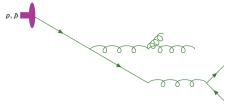
$$h_K = \int_P \lambda d\mu$$





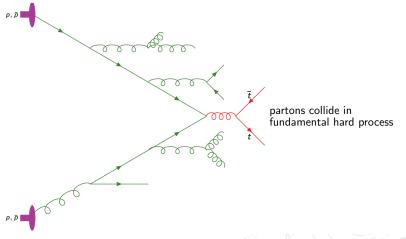
$$t = -\infty$$
, incoming protons

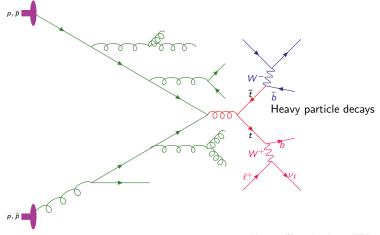


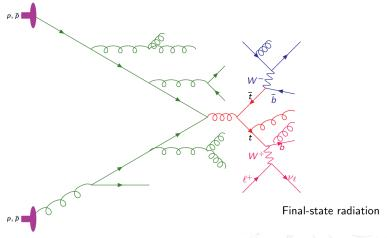


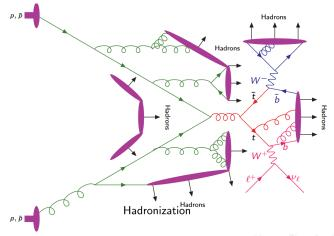
partons from the protons radiate









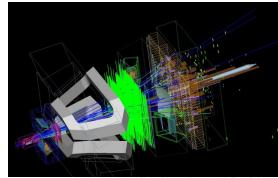


Detector simulation

- ⇒ Things do not get simpler on the detector side simulation.
- ⇒ Lots of effects need to be taken into account:

- \rightarrow Bremsstrahlung
- \rightarrowtail Interactions with different detector materials
- \longrightarrow Particle identification
- >-> Showers

- ⇒ Example of generators:
- → FLUKA
- \rightarrow Geant

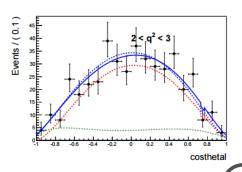


- ⇒ Now real cool things!
- \Rightarrow Let's consider we want to study a rare decay: $B^{\pm} \to K^{\pm} \mu \mu$. The decay is described by the following PDF:

$$\frac{1}{\Gamma} \frac{d^2 \Gamma}{dq^2 d \cos \theta_l} = \frac{3}{4} (1 - F_H) (1 - \cos^2 \theta_l) + F_H / 2 + A_{FB} \cos \theta_l$$

 \Rightarrow PDF by construction is normalized: $\int_{-1}^{1} \frac{1}{\Gamma} \frac{d^2 \Gamma}{dq^2 d \cos \theta_l} = 1$

- Normally we do a likelihood fit and we are done.
- There is a second way!



⇒ Let's calculate the integrals:

$$\int_{-1}^{1} \frac{1}{\Gamma} \frac{d^2 \Gamma}{dq^2 d \cos \theta_l} \cdot \cos \theta_l = \frac{2}{3} A_{FB}$$

$$\int_{-1}^{1} \frac{1}{\Gamma} \frac{d^2 \Gamma}{dq^2 d \cos \theta_l} \cdot \cos \theta_l = \frac{2}{3} A_{FB}$$

$$\int_{-1}^{1} \frac{1}{\Gamma} \frac{d^{2}\Gamma}{dq^{2}d\cos\theta_{l}} \cdot \cos^{2}\theta_{l} = \frac{1}{5} + \frac{2F_{H}}{15}$$

 \Rightarrow So we can get our parameters that we searched for by doing a integration. So now what?

⇒ Let's calculate the integrals:

$$\int_{-1}^{1} \frac{1}{\Gamma} \frac{d^2 \Gamma}{dq^2 d \cos \theta_l} \cdot \cos \theta_l = \frac{2}{3} A_{FB}$$

$$\int_{-1}^{1} \frac{1}{\Gamma} \frac{d^2 \Gamma}{dq^2 d \cos \theta_l} \cdot \cos^2 \theta_l = \frac{1}{5} + \frac{2F_H}{15}$$

- \Rightarrow So we can get our parameters that we searched for by doing a integration. So now what?
- \Rightarrow Well nature is the best random number generator so let's take the data and treat and calculate the integral estimates:

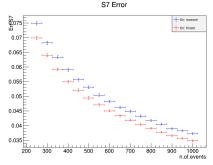
$$\int_{-1}^{1} \frac{1}{\Gamma} \frac{d^2 \Gamma}{dq^2 d \cos \theta_l} \cdot \cos \theta_l = \frac{2}{3} A_{FB} = \frac{1}{N} \sum_{i=1}^{N} \cos \theta_{l,i}$$

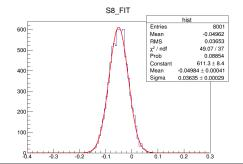
$$\int_{-1}^{1} \frac{1}{\Gamma} \frac{d^{2}\Gamma}{dq^{2}d\cos\theta_{l}} \cdot \cos^{2}\theta_{l} = \frac{1}{5} + \frac{2F_{H}}{15} = \frac{1}{N} \sum_{i=1}^{N} \cos^{2}\theta_{l,i}$$

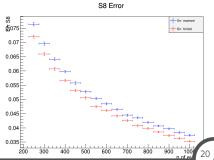
- ⇒ So what did we do?
- We have just estimated a parameters of interests without using any fit!!
- ⇒ Pros and cones of method of moments:
- Are very immune to bias.
- Do not suffer from boundary problems.
- · Require less statistic to work then likelihood fit.
- They always have a Gaussian error.
- Estimator has a larger uncertainty.

Method of Moments, uncertainty estimator

⇒ It can be proven that Method of Moments estimator converges slower then the maximum likelihood fit.








Other application of MC - testing your analysis

- ⇒ Probably the biggest application of MC methods in HEP are validations of your experimental methodology. The procedure is as follows:
 - Define your analysis methodology: selection, efficiency corrections, parameters you want to measure.
 - Simulate an assembly of simulation events for different values of parameters you want to measure.
 - Do the analysis on this pseudo data.
- See if you are getting back what you have simulated.

Testing your analysis, Lecture2/Test_met

- \Rightarrow Probably the biggest application of MC methods in HEP are validations of your experimental methodology. The procedure is as follows:
- Define your analysis methodology: selection, efficiency corrections, parameters you want to measure.
- Simulate an assembly of simulation events for different values of parameters you want to measure.
- Do the analysis on this pseudo data.
- See if you are getting back what you have simulated.



Wrap up

- ⇒ Things to remember:
- Computer cannot produce random numbers, only pseudorandom numbers.
- We use pseudorandon numbers as random numbers if they are statistically acting the same as random numbers.
- Linear generators are not commonly used nowadays.
- State of the art generators are the ones based on Kolomogorows theorem.
- MC methods used to simulate physics process, detector response and validating the estimators.

Backup

