#### Angular distribution of background

Marcin Chrząszcz<sup>1,2</sup>, Nicola Serra<sup>1</sup>

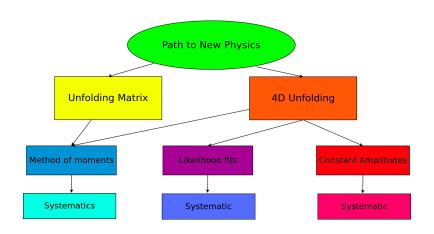




University of Zurich,
 Institute of Nuclear Physics, Krakow

May 27, 2014

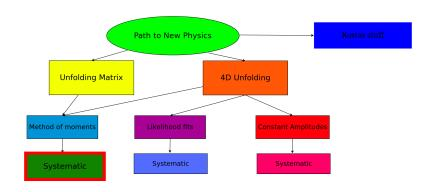
# Quo vadis $\mathsf{B^0} o \mathsf{K}^*\mu\mu$ ?







## Quo vadis $B^0 \to K^* \mu \mu$ ?

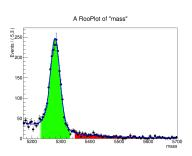






#### **Assumptions**

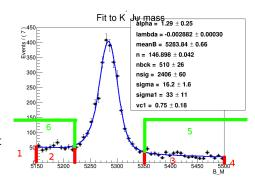
- Each method assumes that background angular distribution is the same in the red and green region.
- This might not be necessary the true.
- Let's test this using method of moments.





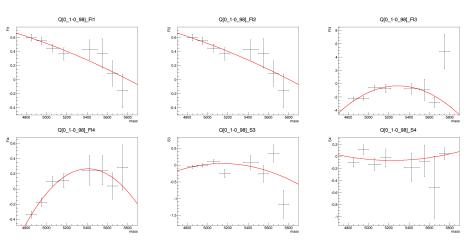


- Divided mass regions in different a<sup>2</sup> bins.
- To each calculate the S<sub>x</sub>
  components and see if there is a
  clear trend.
- Try fitting and seeing the impact in the signal window.



















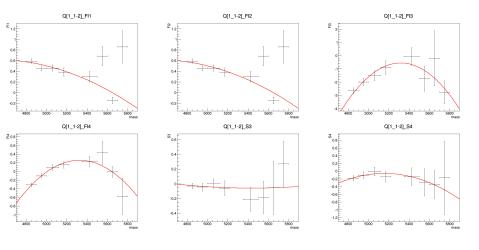






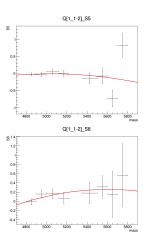















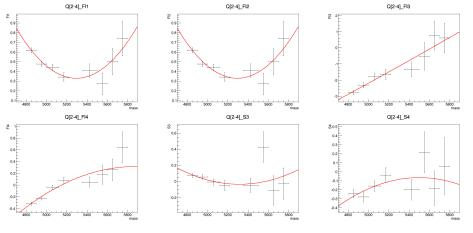






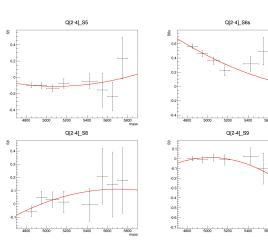









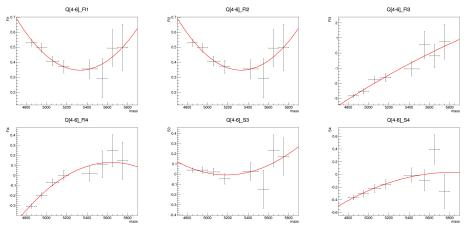
University of Zurich<sup>∪ZH</sup>





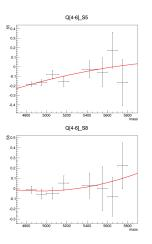











University of Zurich<sup>∪ZH</sup>



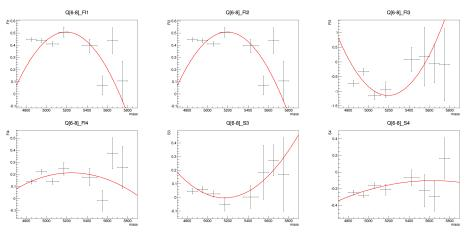















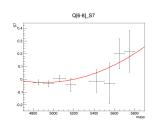






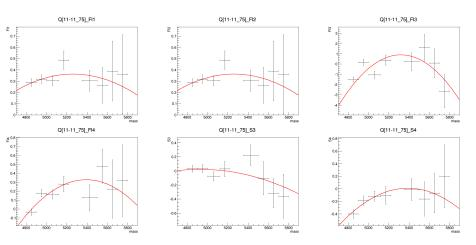






















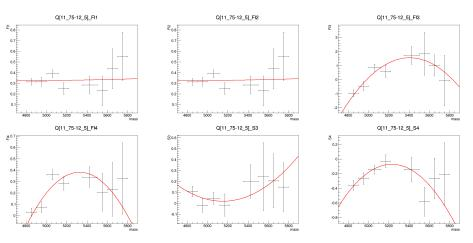




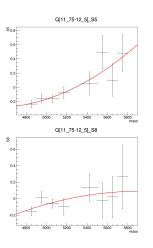





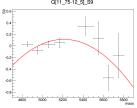





University of Zurich<sup>uz∺</sup>



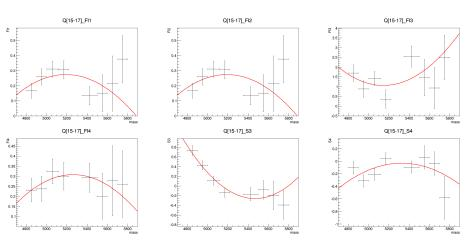


















University of Zurich<sup>uz∺</sup>



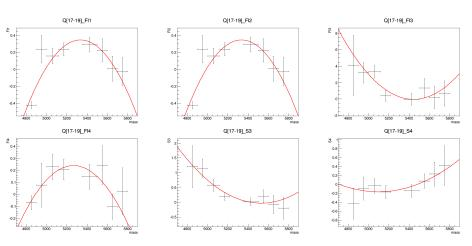














University of Zurich<sup>uz∺</sup>

#### Conclusion

- There is small dependence on background and mass.
- For MM easy to assign systematic to it.
- Fits need some more thinking.





#### Thing that Kostas just reminded me

