## **Updates**

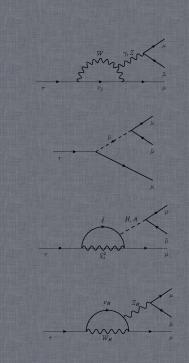
#### Marcin Chrząszcz<sup>1,2</sup>

<sup>1</sup> University of Zurich, <sup>2</sup> Institute of Nuclear Physics, Krakow,

April 28, 2014

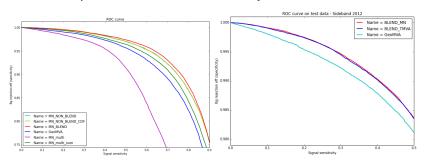






# **Plots for Giampi**

I think plots that will convince everyone.



M.Chrzaszcz 2014

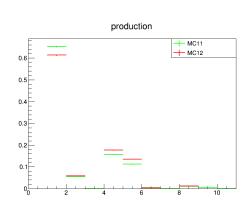
Update on analysis

## MC2011 vs MC2012

• Calculated the stripping&reco efficiencies for each of the samples.

Table: Stripping&reco efficiencies.

Channel	Eff.	Prod.
$\overline{arepsilon_{ m D_s}}$	0.12	1
$\varepsilon_{\mathrm{D}}$	0.17	2
$\varepsilon_{\mathrm{B}  o \mathrm{D}}$	0.22	6
$\varepsilon_{\mathrm{B} \to \mathrm{D_s}}$	0.20	5
$\varepsilon_{\mathrm{B}}$	0.19	4
arepsilon2011	0.16	-



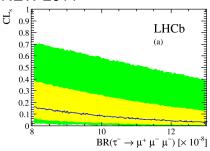
M.Chrząszcz 2014

Update on analysis 3 / 5

## 2011 vs 2012

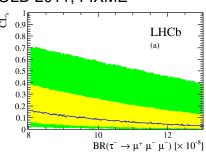
Calculated 2011 limit.

#### **NEW 2011**



$$Br(\tau \to 3\mu) < 9.4 \times 10^{-8}$$

#### OLD 2011, FIXME



$$Br( au 
ightarrow 3\mu) < X.Y imes 10^{-8}$$

M.Chrząszcz 2014

Update on analysis 4 / 5

## What is missing?

- The discrepancy of the weights clearly comes from not taking into account the reco& stripping efficiency.
- Need to show how  $\pm \sigma$  fluctuations affect the limits  $\rightarrow$  Paul.
- Trigger is missing
- Need also the OLD PDF, for full comparison.
- Rest I think is there.

M.Chrzaszcz 2014 Update on analysis