# Anomalies in Flavour Physics

Marcin Chrząszcz mchrzasz@cern.ch



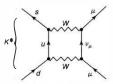
University of Zurich<sup>uzh</sup>

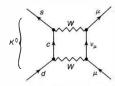
Imperial College October 16, 2015

#### Outline


- 1. Why flavour is important.
- 2.  $b \rightarrow s\ell\ell$  theory in a nutshell.
- 3. LHCb measurements of  $b \to s\ell\ell$ .
- 4. Global fit to  $b \to s\ell\ell$  measurements.
- 5. Conclusions.

## A lesson from history - GIM mechanism

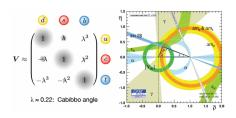





- Cabibbo angle was successful in explaining dozens of decay rates in the 1960s.
- There was, however, one that was not observed by experiments:  $K^0 \to \mu^- \mu^+$ .
- ullet Glashow, Iliopoulos, Maiani (GIM) mechanism was proposed in the 1970 to fix this problem. The mechanism required the existence of the  $4^{th}$  quark.
- At that point most of the people were skeptical about that. Fortunately in 1974 the discovery of the  $J/\psi$  meson silenced the skeptics.



## A lesson from history - CKM matrix

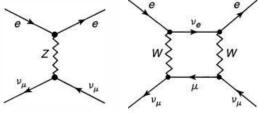


- Similarly CP violation was discovered in 1960s in the neutral kaons decays.
- $2 \times 2$  Cabbibo matrix could not allow for any CP violation.
- For the CP violation to be possible one needs at least a 3 × 3 unitary matrix
   → Cabibbo-Kobayashi-Maskawa matrix (1973).
- It predicts existence of b (1977) and t (1995) quarks.





## A lesson from history - Weak neutral current



- Weak neutral currents were first, introduced in 1958 by Buldman.
- Later on they were naturally incorporated into unification of weak and electromagnetic interactions.
- 't Hooft proved that the GWS models was renormalizable.
- Everything was there on theory side, only missing piece was the experiment, till 1973.

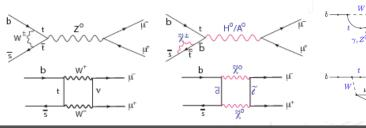




## Modern challenges: loops come in to the game

- Standard Model contributions suppressed or absent:
  - Flavour Changing Neutral Currents.
  - CP violation
  - Lepton Flavour/Number or Lepton Universality violation.
- In general can probe physics beyond General Purpose Detectors reach.





#### Recent measurements

## ⇒ Branching fractions:

$$B^{0,\pm} \to K^{0,\pm} \mu^- \mu^+$$
  $\,$  LHCb, Mar 14

$$B^0 \to K^* \mu^- \mu^+$$
 CMS, Jul 15

$$B_s^0 \to \phi \mu^- \mu^+$$
 LHCb, Jun 15

$$B^{\pm} \to \pi^{\pm} \mu^{-} \mu^{+}$$
 LHCb, Sep 15  $\Lambda_{b} \to \Lambda \mu^{-} \mu^{+}$  LHCb, Mar 15

$$B \rightarrow \mu^- \mu^+$$
 CMS+LHCb, Jun 15

#### $\Rightarrow$ CP asymmetry:

$$B^\pm o \pi^\pm \mu^- \mu^+$$
 LHCb, Sep 15

⇒ Isospin asymmetry:

$$B \to K \mu^- \mu^+$$
 LHCb, Mar 14

## ⇒ Lepton Universality:

$$B^\pm o K^\pm \ell \overline{\ell}$$
 LHCb, Jun 14

#### $\Rightarrow$ Angular:

$$B^0 o K^* \ell \overline{\ell}$$
 LHCb, Jan 15

$$B^\pm \to K^{*,\pm} \ell \bar{\ell}$$
 BaBar, Aug 15

$$B_s^0 o \phi \ell \overline{\ell}$$
 LHCb, Jun 15

$$\Lambda_b \to \Lambda \mu^- \mu^+$$
 LHCb, Mar 15

#### Recent measurements

⇒ Branching fractions:

$$B^{0,\pm} 
ightarrow K^{0,\pm} \mu^- \mu^+$$
 LHCb, Mar 14  $B^0 
ightarrow K^* \mu^- \mu^+$  CMS, Jul 15  $B_s^0 
ightarrow \phi \mu^- \mu^+$  LHCb, Jun 15  $B^\pm 
ightarrow \pi^\pm \mu^- \mu^+$  LHCb, Sep 15  $\Lambda_b 
ightarrow \Lambda \mu^- \mu^+$  LHCb, Mar 15  $B 
ightarrow \mu^- \mu^+$  CMS+LHCb, Jun 15

⇒ CP asymmetry:

$$B^\pm o \pi^\pm \mu^- \mu^+$$
 LHCb, Sep 15

⇒ Isospin asymmetry:

$$B \to K \mu^- \mu^+$$
 LHCb, Mar 14

⇒ Lepton Universality:

$$B^\pm o K^\pm \ell ar{\ell}$$
 LHCb, Jun 14

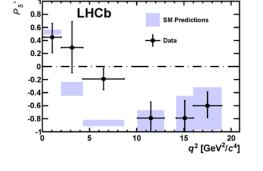
⇒ Angular:

$$\Rightarrow$$
 Angular:  $B^0 o K^* \ell \overline{\ell}$  LHCb, Jan 15  $B^\pm o K^{*,\pm} \ell \overline{\ell}$  BaBar, Aug 15  $B^0_s o \phi \ell \overline{\ell}$  LHCb, Jun 15  $\Lambda_b o \Lambda \mu^- \mu^+$  LHCb, Mar 15

 $> 2 \sigma$  deviations from SM

# $B^0 \to K^* \mu^- \mu^+$ , where it all begun

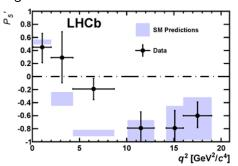
#### August 2013:



- LHCb observed a deviation in  $4.3-8.68~{\rm GeV^2~using}$   $1~{\rm fb^{-1}}$  of data.
- It turned out that the discrepancy occurred in an observable that was not constrained.
- q<sup>2</sup> is the dimuon invariant mass.

# $B^0 o K^* \mu^- \mu^+$ , where it all begun

#### August 2013:



- LHCb observed a deviation in  $4.3-8.68~{\rm GeV^2~using}$   $1~{\rm fb^{-1}}$  of data.
- It turned out that the discrepancy occurred in an observable that was not constrained.


Now let's move back and see the theory behind the  $B^0 \to K^*\mu^-\mu^+$  and  $P_5'$ .

## Tools in rare $B^0$ decays

#### Operator Product Expansion and Effective Field Theory

$$H_{eff} = -\frac{4G_f}{\sqrt{2}}VV'^* \sum_i \left[\underbrace{C_i(\mu)O_i(\mu)}_{\text{left-handed}} + \underbrace{C_i'(\mu)O_i'(\mu)}_{\text{right-handed}}\right], \qquad \qquad \text{i=3-6.8} \quad \text{Gluon penguin} \\ \text{i=7} \quad \text{Photon penguin} \\ \text{i=9.10} \quad \text{EW penguin} \\ \text{i=5} \quad \text{Scalar penguin} \\ \text{i=P} \quad \text{Pseudoscalar pen$$

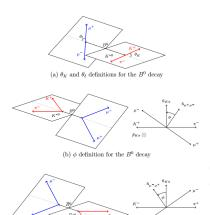
where  $C_i$  are the Wilson coefficients and  $O_i$  are the corresponding effective operators.



i=1.2 Tree

# $B^0 o K^* \mu^- \mu^+$ kinematics

- $\Rightarrow$  The kinematics of  $B^0 \to K^* \mu^- \mu^+$  decay is described by three angles  $\theta_l$ ,  $\theta_k$ ,  $\phi$  and invariant mass of the dimuon system  $(q^2)$ .
- $\Rightarrow \cos \theta_k$ : the angle between the direction of the kaon in the  $K^*$   $(\overline{K^*})$  rest frame and the direction of the  $K^*$   $(\overline{K^*})$  in the  $B^0$   $(\overline{B}^0)$  rest frame.
- $\Rightarrow \cos \theta_l$ : the angle between the direction of the  $\mu^-$  ( $\mu^+$ ) in the dimuon rest frame and the direction of the dimuon in the  $B^0$  ( $\overline{B}^0$ ) rest frame.
- $\Rightarrow$   $\phi$ : the angle between the plane containing the  $\mu^-$  and  $\mu^+$  and the plane containing the kaon and pion from the  $K^*$ .



(c)  $\phi$  definition for the  $\overline{B}^0$  decay

# $B^0 \to K^* \mu^- \mu^+$ kinematics

 $\Rightarrow$  The kinematics of  $B^0 \to K^* \mu^- \mu^+$  decay is described by three angles  $\theta_l$ ,  $\theta_k$ ,  $\phi$  and invariant mass of the dimuon system  $(q^2)$ .

$$\begin{split} \frac{d^4\Gamma}{dq^2\,d\cos\theta_K\,d\cos\theta_l\,d\phi} &= \frac{9}{32\pi} \left[ J_{1s} \sin^2\theta_K + J_{1c} \cos^2\theta_K + (J_{2s} \sin^2\theta_K + J_{2c} \cos^2\theta_K) \cos 2\theta_l \right. \\ &+ J_3 \sin^2\theta_K \sin^2\theta_l \cos 2\phi + J_4 \sin 2\theta_K \sin 2\theta_l \cos\phi + J_5 \sin 2\theta_K \sin\theta_l \cos\phi \\ &+ (J_{6s} \sin^2\theta_K + J_{6c} \cos^2\theta_K) \cos\theta_l + J_7 \sin 2\theta_K \sin\theta_l \sin\phi + J_8 \sin 2\theta_K \sin 2\theta_l \sin\phi \\ &+ J_9 \sin^2\theta_K \sin^2\theta_l \sin 2\phi \right], \end{split} \tag{9}$$

⇒ This is the most general expression of this kind of decay.

## Transversity amplitudes

⇒ One can link the angular observables to transversity amplitudes

$$J_{1s} = \frac{(2 + \beta_{\ell}^{2})}{4} \left[ |A_{\perp}^{L}|^{2} + |A_{\parallel}^{L}|^{2} + |A_{\parallel}^{R}|^{2} + |A_{\parallel}^{R}|^{2} \right] + \frac{4m_{\ell}^{2}}{q^{2}} \operatorname{Re} \left( A_{\perp}^{L} A_{\perp}^{R*} + A_{\parallel}^{L} A_{\parallel}^{R*} \right),$$

$$J_{1c} = |A_{0}^{L}|^{2} + |A_{0}^{R}|^{2} + \frac{4m_{\ell}^{2}}{q^{2}} \left[ |A_{t}|^{2} + 2\operatorname{Re}(A_{0}^{L} A_{0}^{R*}) \right] + \beta_{\ell}^{2} |A_{S}|^{2},$$

$$J_{2s} = \frac{\beta_{\ell}^{2}}{4} \left[ |A_{\perp}^{L}|^{2} + |A_{\parallel}^{L}|^{2} + |A_{\parallel}^{R}|^{2} + |A_{\parallel}^{R}|^{2} \right], \qquad J_{2c} = -\beta_{\ell}^{2} \left[ |A_{0}^{L}|^{2} + |A_{0}^{R}|^{2} \right],$$

$$J_{3} = \frac{1}{2} \beta_{\ell}^{2} \left[ |A_{\perp}^{L}|^{2} - |A_{\parallel}^{L}|^{2} + |A_{\parallel}^{R}|^{2} - |A_{\parallel}^{R}|^{2} \right], \qquad J_{4} = \frac{1}{\sqrt{2}} \beta_{\ell}^{2} \left[ \operatorname{Re}(A_{0}^{L} A_{\parallel}^{L*} + A_{0}^{R} A_{\parallel}^{R*}) \right],$$

$$J_{5} = \sqrt{2} \beta_{\ell} \left[ \operatorname{Re}(A_{0}^{L} A_{\perp}^{L*} - A_{0}^{R} A_{\perp}^{R*}) - \frac{m_{\ell}}{\sqrt{q^{2}}} \operatorname{Re}(A_{\parallel}^{L} A_{S}^{*} + A_{\parallel}^{R*} A_{S}) \right],$$

$$J_{6s} = 2 \beta_{\ell} \left[ \operatorname{Re}(A_{\parallel}^{L} A_{\perp}^{L*} - A_{\parallel}^{R} A_{\perp}^{R*}) \right], \qquad J_{6c} = 4 \beta_{\ell} \frac{m_{\ell}}{\sqrt{q^{2}}} \operatorname{Re}(A_{0}^{L} A_{S}^{*} + A_{0}^{R*} A_{S}),$$

$$J_{7} = \sqrt{2} \beta_{\ell} \left[ \operatorname{Im}(A_{0}^{L} A_{\parallel}^{L*} - A_{0}^{R} A_{\parallel}^{R*}) + \frac{m_{\ell}}{\sqrt{q^{2}}} \operatorname{Im}(A_{\perp}^{L} A_{S}^{*} - A_{\perp}^{R*} A_{S}) \right],$$

$$J_{8} = \frac{1}{\sqrt{5}} \beta_{\ell}^{2} \left[ \operatorname{Im}(A_{0}^{L} A_{\perp}^{L*} + A_{0}^{R} A_{\perp}^{R*}) \right], \qquad J_{9} = \beta_{\ell}^{2} \left[ \operatorname{Im}(A_{\parallel}^{L*} A_{\perp}^{L} + A_{\parallel}^{R*} A_{\perp}^{R}) \right], \qquad (2)$$

## Link to effective operators

 $\Rightarrow$  So here is where the magic happens. At leading order the amplitudes can be written as:

$$\begin{split} A_{\perp}^{L,R} &= \sqrt{2}Nm_B(1-\hat{s}) \left[ (\mathcal{C}_9^{\rm eff} + \mathcal{C}_9^{\rm eff\prime}) \mp (\mathcal{C}_{10} + \mathcal{C}_{10}') + \frac{2\hat{m}_b}{\hat{s}} (\mathcal{C}_7^{\rm eff} + \mathcal{C}_7^{\rm eff\prime}) \right] \xi_{\perp}(E_{K^*}) \\ A_{\parallel}^{L,R} &= -\sqrt{2}Nm_B(1-\hat{s}) \left[ (\mathcal{C}_9^{\rm eff} - \mathcal{C}_9^{\rm eff\prime}) \mp (\mathcal{C}_{10} - \mathcal{C}_{10}') + \frac{2\hat{m}_b}{\hat{s}} (\mathcal{C}_7^{\rm eff} - \mathcal{C}_7^{\rm eff\prime}) \right] \xi_{\perp}(E_{K^*}) \\ A_0^{L,R} &= -\frac{Nm_B(1-\hat{s})^2}{2\hat{m}_{K^*}\sqrt{\hat{s}}} \left[ (\mathcal{C}_9^{\rm eff} - \mathcal{C}_9^{\rm eff\prime}) \mp (\mathcal{C}_{10} - \mathcal{C}_{10}') + 2\hat{m}_b(\mathcal{C}_7^{\rm eff} - \mathcal{C}_7^{\rm eff\prime}) \right] \xi_{\parallel}(E_{K^*}), \quad (3) \end{split}$$

where  $\hat{s}=q^2/m_B^2$ ,  $\hat{m}_i=m_i/m_B$ . The  $\xi_{\parallel,\perp}$  are the form factors.

## Link to effective operators

 $\Rightarrow$  So here is where the magic happens. At leading order the amplitudes can be written as:

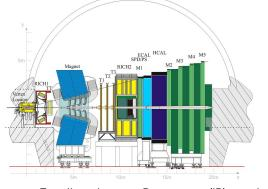
$$\begin{split} A_{\perp}^{L,R} &= \sqrt{2}Nm_{B}(1-\hat{s})\left[(\mathcal{C}_{9}^{\mathrm{eff}}+\mathcal{C}_{9}^{\mathrm{eff}\prime})\mp(\mathcal{C}_{10}+\mathcal{C}_{10}^{\prime})+\frac{2\hat{m}_{b}}{\hat{s}}(\mathcal{C}_{7}^{\mathrm{eff}}+\mathcal{C}_{7}^{\mathrm{eff}\prime})\right]\xi_{\perp}(E_{K^{*}})\\ A_{\parallel}^{L,R} &= -\sqrt{2}Nm_{B}(1-\hat{s})\left[(\mathcal{C}_{9}^{\mathrm{eff}}-\mathcal{C}_{9}^{\mathrm{eff}\prime})\mp(\mathcal{C}_{10}-\mathcal{C}_{10}^{\prime})+\frac{2\hat{m}_{b}}{\hat{s}}(\mathcal{C}_{7}^{\mathrm{eff}}-\mathcal{C}_{7}^{\mathrm{eff}\prime})\right]\xi_{\perp}(E_{K^{*}})\\ A_{0}^{L,R} &= -\frac{Nm_{B}(1-\hat{s})^{2}}{2\hat{m}_{K^{*}}\sqrt{\hat{s}}}\left[(\mathcal{C}_{9}^{\mathrm{eff}}-\mathcal{C}_{9}^{\mathrm{eff}\prime})\mp(\mathcal{C}_{10}-\mathcal{C}_{10}^{\prime})+2\hat{m}_{b}(\mathcal{C}_{7}^{\mathrm{eff}}-\mathcal{C}_{7}^{\mathrm{eff}\prime})\right]\xi_{\parallel}(E_{K^{*}}), \end{split}$$
 (3)

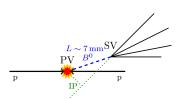
where  $\hat{s}=q^2/m_B^2$ ,  $\hat{m}_i=m_i/m_B$ . The  $\xi_{\parallel,\perp}$  are the form factors.

 $\Rightarrow$  Now we can construct observables that cancel the  $\xi$  form factors at leading order:

$$P_5' = \frac{J_5 + \bar{J}_5}{2\sqrt{-(J_2^c + \bar{J}_2^c)(J_2^s + \bar{J}_2^s)}} \tag{4}$$

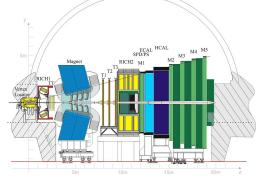
## LHCb detector - tracking

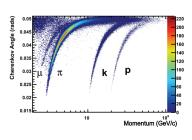




- Excellent Impact Parameter (IP) resolution (20  $\mu m$ ).  $\Rightarrow$  Identify secondary vertices from heavy flavour decays
- Proper time resolution ~ 40 fs.
   ⇒ Good separation of primary and secondary vertices.
- Excellent momentum ( $\delta p/p \sim 0.4-0.6\%$ ) and inv. mass resolution.  $\Rightarrow$  Low combinatorial background.

# LHCb detector - particle identification

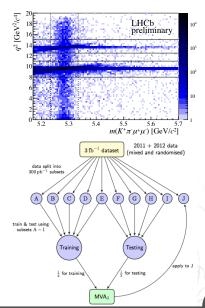




- Excellent Muon identification  $\epsilon_{\mu \to \mu} \sim 97\%$ ,  $\epsilon_{\pi \to \mu} \sim 1-3\%$
- Good  $K-\pi$  separation via RICH detectors,  $\epsilon_{K\to K}\sim 95\%$ ,  $\epsilon_{\pi\to K}\sim 5\%$ .
  - $\Rightarrow$  Reject peaking backgrounds.
- High trigger efficiencies, low momentum thresholds. Muons:  $p_T>1.76{
  m GeV}$  at L0,  $p_T>1.0{
  m GeV}$  at HLT1,  $B\to J/\psi X$ : Trigger  $\sim 90\%$ .

# LHCb update of the $B^0 \to K^* \mu^- \mu^+$ , Selection

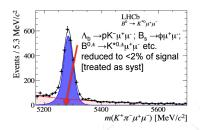
- PID, kinematics and isolation variables used in a Boosted Decision Tree (BDT) to discriminate signal and background.
- Reject the regions of  $J/\psi$  and  $\psi(2S)$ .
- Specific vetos for backgrounds:  $\Lambda_b \to pK\mu\mu$ ,  $B_s^0 \to \phi\mu\mu$ , etc.
- Using k-Fold technique and signal proxy  $B \to J/\psi K^*$  for training the BDT.
- Improved selection allowed for finer binning than the  $1 {
  m fb}^{-1}$  analysis.



# LHCb update of the $B^0 \to K^* \mu^- \mu^+$ , Selection

- Signal modelled by a sum of two Crystal-Ball functions.
- Shape is defined using  $B \to J/\psi K^*$  and corrected for  $q^2$  dependency.
- Combinatorial background modelled by exponent.

- $K\pi$  system:
  - Rel. Breit Wigner for P-wave
  - Lass model for the S-wave.
  - Linear model for background.



- In total we found  $2398 \pm 57$  candidates in the  $(0.1, 19)~{\rm GeV}^2$   $q^2$  region.
- $624 \pm 30$  candidates in the theoretically the most interesting  $(1.1-6.0)~{\rm GeV}^2$  region.

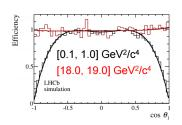
## Detector acceptance

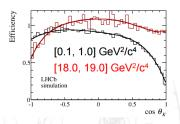
- Detector distorts our angular distribution.
- We need to model this effect.
- 4D function is used:

$$\epsilon(\cos\theta_l, \cos\theta_k, \phi, q^2) = \sum_{ijkl} P_i(\cos\theta_l) P_j(\cos\theta_k) P_k(\phi) P_l(q^2),$$

where  $P_i$  is the Legendre polynomial of order i.

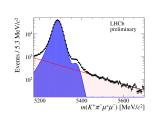
• We use up to  $4^{th}, 5^{th}, 6^{th}, 5^{th}$  order for the  $\cos \theta_l, \cos \theta_k, \phi, q^2$ .

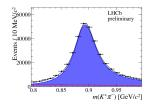


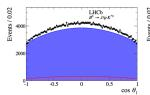


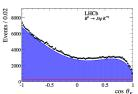
#### Control channel

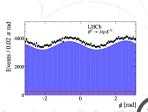
- We tested our unfolding procedure on  $B \to J/\psi K^*$ .
- The result is in perfect agreement with other experiments and our different analysis of this decay.



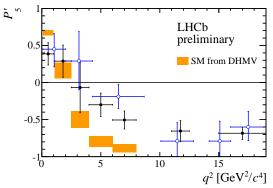






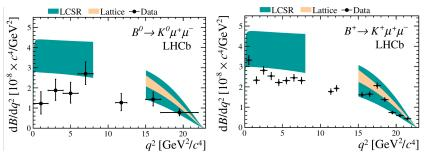


# Results in $B \to K^* \mu \mu$

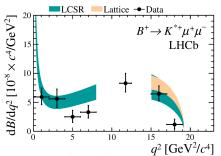


- Tension with  $3 \text{ fb}^{-1}$  gets confirmed!
- The two bins deviate both in  $2.8~\sigma$  from SM prediction.
- Result compatible with previous result.

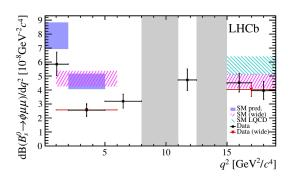
# Branching fraction measurements of $B \to K^{*\pm} \mu \mu$



 Despite large theoretical errors the results are consistently smaller then SM prediction.

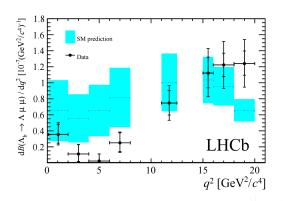


# Branching fraction measurements of $B^0_s \to \phi \mu \mu$



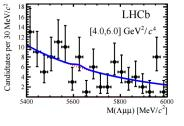
- Recent LHCb measurement [JHEPP09 (2015) 179].
- Suppressed by  $\frac{f_s}{f_d}$ .
- $\bullet$  Cleaner because of narrow  $\phi$  resonance.
- $3.3~\sigma$  deviation in SM in the  $1-6{\rm GeV^2}$  bin.

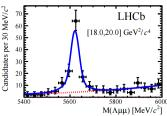
# Branching fraction measurements of $\Lambda_b \to \Lambda \mu \mu$



- This years LHCb measurement [JHEP 06 (2015) 115]].
- In total  $\sim 300$  candidates in data set.
- Decay not present in the low  $q^2$ .

# Branching fraction measurements of $\Lambda_b \to \Lambda \mu \mu$

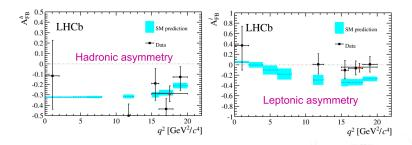




- This years LHCb measurement [JHEP 06 (2015) 115]].
- In total  $\sim 300$  candidates in data set.
- Decay not present in the low  $q^2$ .

# Angular analysis of $\Lambda_b \to \Lambda \mu \mu$

• For the bins in which we have  $>3~\sigma$  significance the forward backward asymmetry for the hadronic and leptonic system.



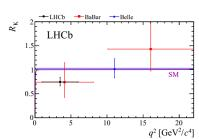
- ullet  $A_{FB}^{H}$  is in good agreement with SM.
- ullet  $A_{FB}^{\ell}$  always in above SM prediction.

## Lepton universality test

• If Z' is responsible for the  $P_5'$  anomaly, does it couple equally to all flavours?

$$R_{\rm K} = \frac{\int_{q^2=1~{\rm GeV}^2/c^4}^{q^2=6~{\rm GeV}^2/c^4} ({\rm d}B[B^+\to K^+\mu^+\mu^-]/{\rm d}q^2) {\rm d}q^2}{\int_{q^2=6~{\rm GeV}^2/c^4}^{q^2=6~{\rm GeV}^2/c^4} ({\rm d}B[B^+\to K^+e^+e^-]/{\rm d}q^2) {\rm d}q^2} = 1 \pm \mathcal{O}(10^{-3}) \; .$$

- Challenging analysis due to bremsstrahlung.
- Migration of events modeled by MC.
- Correct for bremsstrahlung.
- Take double ratio with  $B^+ \to J/\psi K^+$  to cancel systematics.
- In  $3 {
  m fb^{-1}}$ , LHCb measures  $R_K = 0.745^{+0.090}_{-0.074}(stat.)^{+0.036}_{-0.036}(syst.)$
- Consistent with SM at  $2.6\sigma$ .



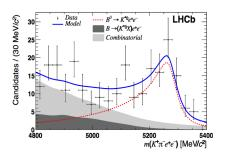
 Phys. Rev. Lett. 113, 151601 (2014)

# Angular analysis of $B^0 \to K^*ee$

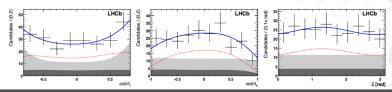
- With the full data set  $(3 {\rm fb^{-1}})$  we performed angular analysis in  $0.0004 < q^2 < 1~{\rm GeV^2}$ .
- Electrons channels are extremely challenging experimentally:
  - Bremsstrahlung.
    - Trigger efficiencies.
- ullet Determine the angular observables:  $F_{
  m L}$ ,  $A_{
  m T}^{(2)}$ ,  $A_{
  m T}^{
  m Re}$ ,  $A_{
  m T}^{
  m Im}$ :

$$\begin{split} F_{\rm L} &= \frac{|A_0|^2}{|A_0|^2 + |A_{||}|^2 + |A_{\perp}|^2} \\ A_{\rm T}^{(2)} &= \frac{|A_{\perp}|^2 - |A_{||}|^2}{|A_{\perp}|^2 + |A_{||}|^2} \\ A_{\rm T}^{\rm Re} &= \frac{2\mathcal{R}e(A_{||L}A_{\perp L}^* + A_{||R}A_{\perp R}^*)}{|A_{||}|^2 + |A_{\perp}|^2} \\ A_{\rm T}^{\rm Im} &= \frac{2\mathcal{I}m(A_{||L}A_{\perp L}^* + A_{||R}A_{\perp R}^*)}{|A_{||}|^2 + |A_{\perp}|^2}, \end{split}$$

# Angular analysis of $B^0 \to K^*ee$



- Results in full agreement with the SM.
- Similar strength on  $C_7$  Wilson coefficient as from  $b \to s \gamma$  decays.



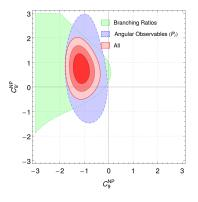
# Theory implications

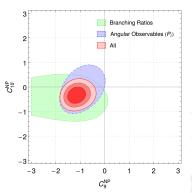
## Theory implications

- A preliminary fit prepared by S. Descotes-Genon, L. Hofer,
   J. Matias, J. Virto, presented at 1510.04239
- Took into the fit:
  - $\circ \ {\cal B}(B \to X_s \gamma) = (3.36 \pm 0.23) \times 10^{-4}$ , Misiak et. al. 2015.
  - $\circ~\mathcal{B}(B\to\mu\mu)$  , theory: Bobeth et al 2013, experiment: LHCb+CMS average (2015)
  - $\circ~\mathcal{B}(B o X_s \mu \mu)$ , Huber et al 2015
  - $\circ~\mathcal{B}(B \to K \mu \mu)$ ,Bouchard et al 2013, 2015
  - $\circ \ PB_{(s)} o K^*(\phi)\mu\mu$ , Horgan et al 2013
  - $\circ \ B \to Kee$ ,  $B \to K^*ee$  and  $R_k$ .
- Overall there is around  $4.5~\sigma$  discrepancy wrt. SM.

## Theory implications

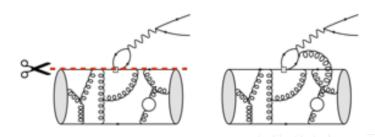
- A preliminary fit prepared by S. Descotes-Genon, L. Hofer,
   J. Matias, J. Virto, presented at 1510.04239
- ullet The data can be explained by modifying the  $C_9$  Wilson coefficient.
- $\bullet$  Overall there is around  $4.5~\sigma$  discrepancy wrt. SM.





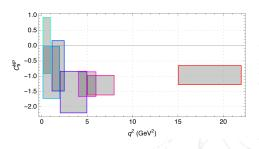
#### If not NP?

- We are not there yet!
- There might be something not taken into account in the theory.
- Resonances  $(J/\psi, \psi(2S))$  tails can mimic NP effects.
- There might be some no factorizable QCD corrections.
   "However, the central value of this effect would have to be significantly larger than expected on the basis of existing estimates" D.Straub, 1503.06199.



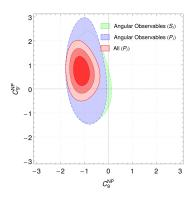
#### If not NP?

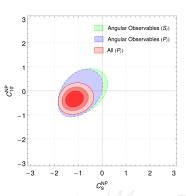
- We are not there yet!
- There might be something not taken into account in the theory.
- Resonances  $(J/\psi,\,\psi(2S))$  tails can mimic NP effects.
- There might be some no factorizable QCD corrections.
   "However, the central value of this effect would have to be significantly larger than expected on the basis of existing estimates" D.Straub, 1503.06199.



#### If not NP?

- How about our clean  $P_i$  observables?
- The QCD cancel as mentioned only at leading order.
- Comparison to normal observables with the optimised ones.



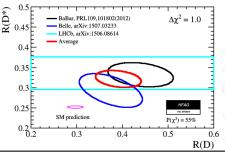


## There is more!

There is one other LUV decay recently measured by LHCb.

• 
$$R(D^*) = \frac{\mathcal{B}(B \to D^* \tau \nu)}{\mathcal{B}(B \to D^* \mu \nu)}$$

- Clean SM prediction:  $R(D^*) = 0.252(3)$ , PRD 85 094025 (2012)
- $3.9 \ \sigma$  discrepancy wrt. SM.



#### Conclusions


- Clear tensions wrt. SM predictions!
- Measurements cluster in the same direction.
- We are not opening the champagne yet!
- Still need improvement both on theory and experimental side.
- Time will tell if this is QCD+fluctuations or new Physics:

#### Conclusions

- Clear tensions wrt. SM predictions!
- Measurements cluster in the same direction.
- We are not opening the champagne yet!
- Still need improvement both on theory and experimental side.
- Time will tell if this is QCD+fluctuations or new Physics:

"... when you have eliminated all the Standard Model explanations, whatever remains, however improbable, must be New Physics." prof. Joaquim Matias

# Thank you for the attention!



# Backup