Weekend updates

Marcin Chrząszcz¹, Nicola Serra¹

¹ University of Zurich

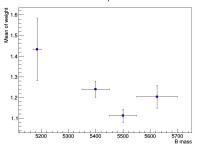


February 23, 2015

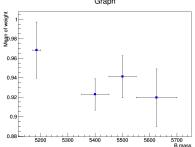
Weight correlation with B mass

- First thing that come to my mind was the different treatment of background in different methods.
- Performed a Pearson correlation check for low and high recoil on data sidebands.

$$0.1~{\rm GeV^2}_{\rm Graph}^2 < 8{\rm GeV^2}$$



$15~{ m GeV}^2q^2<19{ m GeV}^2$

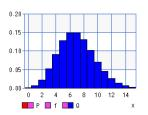


- Clear correlation between mass and unfolding weight.
- Impact on the analysis has to be studied.



First bin problem

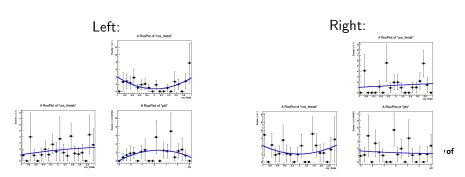
- I already mentioned this and no one is worried so this is my final calling to everyone caution.
- All right side band events ($M_{\rm B} > 5350 {\rm MeV}$) are comming from 2012. There are no background events in 2011 data!
- Optimistic calculation:
 - 21 events in 3 fb⁻¹, 7 events peer fb⁻¹.
 - Probability to expect 7 events and observed 0 is 0.0009 which corresponds to 3.3 σ significance!
 - Taking into account look elsewhere effect(14 bins): $14 \times 0.0009 = 0.0126$, this is like 2.4 σ .





Comparison of Chebyshev fit

- Since I wanted to compare more in detail the difference between left and right sideband I fitted a Chebyshev to them separately.
- All plots: wget --user=lhcb --password=2924 http://nz17-p1.ifj.edu.pl/work_public/LHCb/Kst_mumu/Bkg_studies/plots.tar.gz
- Over all I see a tension.



Background conclusions

To conclude:

- There are to many hints of something being wrong.
- I know some of you will say: "Statistically insignificant", but if you add them up you are looking at something that is starting to be significant.

